

## 180 Degree Convex Rear View Mirror Installation Instruction

We are striving to build an reliable brand of golf carts parts and accessories.

Hope this manual can assist you to easier install.

For more technical support, please reach us via

Website: www.10l0l.com

Email: sale\_service@10l0l.com


Facebook: zhong zaiyang

Youtube: 10L0L

Contents	Qty
Rear view mirror	1
Mirror bracket	2
Phillips head screw	4
Knob	2
(See figure 1)	

## 

## Installation Tools



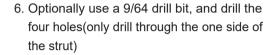
## **Installation Steps**

- 1. Park the vehicle on level ground.
- 2. Turn the key to "OFF" position and remove it from the switch.
- 3. Make sure the parking brake is set.

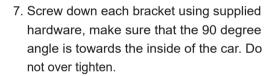


- 4. Measure appropriate distances on the front strut to place mirror bracket in the middle.
- Place brackets on strut at the measured locations and make a mark where the two holes in each bracket are.

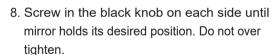
(See figure 2)



(See figure 3)



(See figure 4)



(See figure 5)

This completes the installation.







